



FIRST QUARTER REPORT **2025**






Table of Contents

Corporate Information	04
Financial Highlights	06
Directors' Report	08
Directors' Report (Urdu)	11
Condensed Interim Statement of Financial Position	12
Condensed Interim Statement of Comprehensive Income	14
Condensed Interim Statement of Other Comprehensive Income	15
Condensed Interim Statement of Cash Flows	16
Condensed Interim Statement of Changes in Equity	18
Notes to the Condensed Interim Financial Statements	19
Jama Punii Information	





Corporate Information

Board of Directors

Mr. Syed Anwar Hussain Shahid Mr. Muhammad Aamir Beg Ms. Faiza Iftikhar Mr. Jawad ur Rehman Khan Mr. Ghias-ul-Hasan Mr. Amjed Javed Aftab Mr. Saif-ur-Rehman

Chief Executive Independent Director Independent Director Independent Director CPL Nominee CPL Nominee CPL Nominee

Audit Committee

Mr. Jawad ur Rehman Khan Mr. Muhammad Aamir Beg Mr. Amjed Javed Aftab

Member Member

Human Resource Committee

Mr. Muhammad Aamir Beg Mr. Syed Anwar Hussain Shahid Mr. Ghias-ul-Hasan

Chairman Member Member

Nomination Committee

Ms. Faiza Iftikhar Mr. Ghias-Ul-Hasan Chairperson Member

Risk Management Committee

Mr. Saif-ur-Rehman Mr. Amjed Javed Aftab

Member

Chief Financial Officer

Mr. Syed Muhammad Usman Afzaal

Company Secretary Mr. Al-Yousuf

Head of Internal Audit

Mr. Kazim Ali

Auditors

UHY Hassan Naeem & Co. (Chartered Accountants) 193-A, Shah Jamal Phone No. 042 35403550 Fax No. 042 35403599 E-mail: info@uhy-hnco.com

Legal Advisor

Siddiqui Bari Kasuri & Co. Advocates & Corporate Legal Consultants 179/180-A, Scotch Corner, Upper Mall, Lahore Phone No. 042-35758573-74, Fax No. 042-35758572

Share Registrar

Corplink (Pvt.) Ltd.
Wings Arcade, 1-K Commercial Model Town, Lahore
Phone No. 042 35916714, Fax No. 042 35869037
E-mail: shares@corplink.com.pk

Bankers of the Company

Askari Bank Ltd. PAIR Investment Company Ltd. Samba Bank Ltd.
National Bank of Pakistan
Habib Metropolitan Bank Ltd.
Parwaaz Financial servicies Ltd.
Pak China Investment Compnay Ltd.

Soneri Bank Ltd. MCB Bank Ltd. Bank Alfalah Ltd. United Bank Ltd. Habib Bank Ltd. Allied Bank Ltd.

Islamic Bankers of the Company

Al Baraka Bank (Pakistan) Ltd. MCB Islamic Bank Ltd. Saudi Pak Industrial & Agricultural Investment Co. Ltd. Faysal Bank Ltd.

National Tax Number

Sales Tax Registration Number 0409170300137

Registered Address

125-B, Quaid-e-Azam Industrial Estate Kot Lakhpat, Lahore, Punjab, Pakistan Phone No. 042 35213491 Fax No. 042 35213490

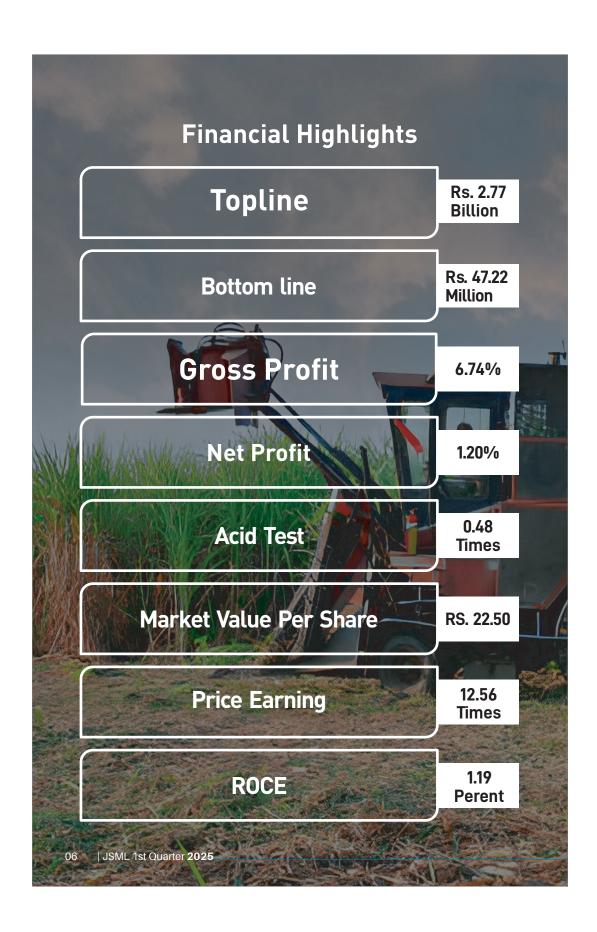
Mills

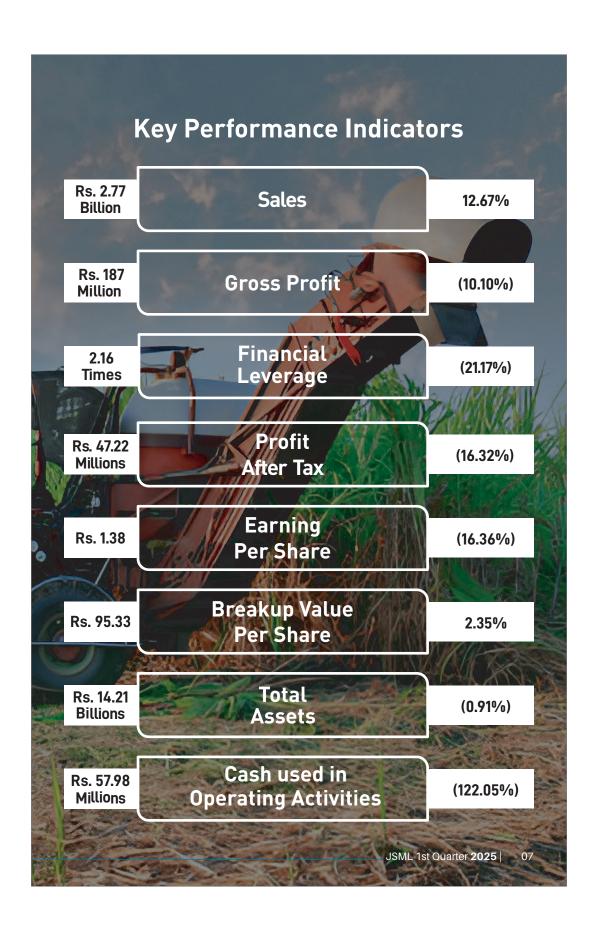
Punjab, Pakistan Phone No. 0454 720063-6,

Company Website









Directors' Report

Dear Members, Assalam-O-Alaikum

On behalf of the Board of Directors and myself, I am delighted to present before you the unaudited financial statements of the Company for the first quarter ended December 31, 2024.

Sector Overview

The closure of the financial year 2023-24 for the sugar sector underscores notable challenges, despite its position as one of the most rewarding industries for stakeholders, including farmers and government revenues through taxation. Regulatory authorities have implemented stringent measures to oversee the sector's performance, while the adoption of a track-and-trace system reflects the industry's dedication to transparency and its contribution to the nation's economic growth.

In the first quarter of FY2024/25, the sector began the crushing season with minimal stock levels. To facilitate sectoral growth, the government opted not to announce a Minimum Support Price (MSP) for sugarcane, allowing prices to be determined by core economic principles. Additionally, the sector maximized the export opportunities allocated to it, generating substantial contributions to the national exchequer after effectively meeting the domestic sugar demand. This year, changes in climatic conditions have adversely affected sugarcane yields. However, this shortfall is expected to be offset by the expansion of cultivated areas, ensuring sufficient sugar production to meet domestic consumption needs. The ever-evolving market dynamics, including speculative activities and fluctuating export demand, have contributed to volatility in sugar prices. However, reduced raw material and financial costs this season are expected to support the sector in generating favorable returns for stakeholders.

Operational Performance

The processing facility commenced operations on November 21, 2024, and operated for a total of 41 days during the quarter. Overall crushing recorded a decline of 25.91% compared to the corresponding period last year, primarily due to a shortage of sugarcane at the beginning of the crushing season. Despite these constraints, the Company produced 14, 131 metric tons (MT) of white refined sugar, reflecting a 24.98% reduction compared to the previous year.

Notably, the average sucrose recovery improved by 0.24%, demonstrating the Company's focus on optimizing efficiencies. However, the yield of molasses decreased by 6.78%, which influenced the overall contribution margin, however total loss of sugar contents in by-product improved by 3.84 percent through efficient milling process. Further, in line with our commitment to supporting the agricultural community, the Company has implemented a strategy to provide fertilizers on credit to growers which has resulted in an improved varietal cane to JSML at gate premises. By empowering growers with these resources, we aim to boost cane yield and contribute to the overall productivity of the industry.

Financial Performance

The Company experienced a revenue growth, rising from Rs 2,456 million to Rs 2,767 million. However, this increase was accompanied by a substantial rise in the Cost of Sales, which grew from Rs 2,248 million to Rs 2,581 million, representing an approximate 14.77% increase. This surge was largely attributed to the higher value of opening stock compared to the previous year. Additionally, elevated stock levels and increased raw material costs further drove up the Cost of Sales. Consequently, gross profit growth fell short of expectations.

Furthermore, Finance Costs rose from Rs 53 million to Rs 57 million, reflecting an increase of approximately 5.7%. This was primarily driven by the extended retention of sugar stock for export purposes, resulting in a longer period of stock financing. As a result, the net profit declined from Rs 56 million to Rs 47 million.

Despite these challenges, the Company continues to maintain a robust financial position and remains in compliance with its financial obligations. We are committed to sustaining strong relationships with financial institutions and stakeholders while focusing on improving inventory management, controlling costs, and exploring financing strategies to enhance profitability for all its stakeholders.

Acknowledgement

The Directors of the Company would like to thank all stakeholders for their commitment and continued support for the betterment and prosperity of the Company.

For & on Behalf of Board

Syed Anwar Hussain Shahid Chief Executive خاص طور پر، اوسط سوکر وزکی وصولی میں %0.24 کی بہتری آئی ہے، جس سے ظاہر ہوتا ہے کہ کمپنی کی کارکر دگی کو بہتر بنانے پر توجہ دی گئی ہے۔ تاہم ، مولیسس کی پیداوار میں 6.78 فیصد کمی واقع ہوئی، جس نے مجموعی شراکت کے مارجن کو متاثر کیا، تاہم موثر ملنگ کے عمل کے ذریعے می مصنوعات میں چینی کے مواد کے مجموعی نقصان میں 83.84 فیصد بہتری آئی۔ مزید برآں ، زرعی برادری کو سپورٹ کرنے کے ہمارے عزم کے مطابق ، کمپنی میں 83.84 نیے کا شدکا رول کو قرضے پر کھا و فراہم کرنے کی حکمت عملی پڑمل درآ مدکیا ہے جس کے نتیج میں گیٹ کے احاطے میں کا SML کو بہترفتم کی چھڑی ملی ہے۔ کا شدکارول کو ان وسائل سے بااختیار بناکر ہمارا مقصد گئے کی پیداوار کو بڑھا نا اور صنعت کی مجموعی پیداواری صلاحیت میں حصہ ڈالنا ہے۔

مالی کارکردگی

کپنی نے آمدنی میں اضافہ کا تجربہ کیا، جو 2,456 ملین روپے سے بڑھ کر 2,767 ملین روپے سے کئی۔ تاہم، اس اضافے کے ساتھ فروخت کی لاگت میں خاطر خواہ اضافہ ہوا، جو کہ 2,248 ملین روپے سے بڑھ کر 5,581 ملین روپے سے بڑھ کر 5,581 ملین روپے ہوگیا، جو کہ تقریباً، جو کہ تقریباً 14.77 فیصد اضافے کی نمائندگی کرتا ہے۔ اس اضافے کی بڑی وجہ پچھلے سال کے مقابلے اوپنیگ اسٹاک کی زیادہ قیمت تھی۔ مزید برآس، اسٹاک کی بلند سطح اور خام مال کی قیمتوں میں اضافہ نو قعات سے کم رہا۔ قیمتوں میں اضافہ نو قعات سے کم رہا۔ مزید برآس، مالیاتی لاگت 53 ملین روپے سے بڑھ کر 57 ملین روپے تک بڑئی گئی، جو تقریباً کی وجہ سے ہوا، مزید برآس، مالیاتی لاگت 53 ملین روپے سے بڑھ کر 57 ملین روپے تک بڑئی گئی، جو تقریباً کی وجہ سے ہوا، جس کے نتیج میں خالص منافع کی وجہ سے ہوا، جس کے نتیج میں خالص منافع 56 ملین روپے ہوں کی مالی فی مالی نور ارز کھتی کے مالی کو برقر ارز کھتی ہوائد رز کے ساتھ مضبوط تعلقات کو برقر ارز کھتے کے لیے برعزم ہیں جب او بی کہ الیاتی اداروں اور اسٹیک ہولڈرز کے ساتھ مضبوط تعلقات کو برقر ارز کھتے کے لیے برعزم ہیں جب انوبیٹری کے انظام کو بہتر بنانے، لاگت کو کنٹرول کرنے، اور اس کے تمام اسٹیک ہولڈرز کے ساتھ مضبوط تعلقات کو برقر ارز کیے کے منافع کو بڑھانے کے لیے مالیاتی عکمت عملیوں کی تلاش پر توجہ مرکوز کرتے ہیں۔ اسٹیک ہولڈرز کے لیے منافع کو بڑھانے کے لیے مالیاتی عکمت عملیوں کی تلاش پر توجہ مرکوز کرتے ہیں۔ اسٹیک ہولڈرز کے لیے منافع کو بڑھانے کے لیے مالیاتی عکمت عملیوں کی تلاش پر توجہ مرکوز کرتے ہیں۔ اسٹیک ہولڈرز کے لیے منافع کو بڑھانے کے لیے مالیاتی عکمت عملیوں کی تلاش پر توجہ مرکوز کرتے ہیں۔ اعتراف

کمپنی کے ڈائر کیٹرز کمپنی کی بہتری اور خوشحالی کے لیے تمام اسٹیک ہولڈرز کے عزم اور سلسل تعاون کاشکریدادا کرنا چاہیں گے۔

منجانب بورڈ

سيدانوار حسين شام*د*

JSML 1st Quarter 202

ڈائریکٹرزی جائزہ رپورٹ

محتر ممبران،السلام عليم

بورڈ آف ڈائر کیٹرز اوراپنی طرف ہے، مجھے آپ کے سامنے 31 دسمبر 2024 کوختم ہونے والی پہلی سہ ماہی کے لیے کمپنی کے غیر آڈٹ شدہ مالیاتی گوشوار ہے پیش کرتے ہوئے خوشی ہور ہی ہے۔

سيشركا حائزه

شوگرسیٹر کے لیے مالی سال 24-2023 کی بندش قابل ذکر چیلنجوں کی نشاند ہی کرتی ہے،اس کے باوجود کہ اس کی پوزیشن اسٹیک ہولٹررز کے لیے سب سے زیادہ فائدہ مند صنعتوں میں سے ایک ہے، بشمول کسانوں اور شیک پوزیشن اسٹیک ہولٹررز کے لیے سب سے زیادہ فائدہ مند شیکس کے ذریعے حکومت کی آمد نی ۔ ریگولیٹری حکام نے سیٹر کی کارکردگی کی نگرانی کے لیے سخت اقدامات نافذ کیے ہیں، جبکہ ٹریک اینٹر لیس سٹم کواپنانا صنعت کی شفافیت کے لیے لگن اور ملک کی اقتصادی ترقی میں اس کے نتاون کی عکاسی کرتا ہے۔

مالی سال 2024/25 کی پہلی سہ ماہی میں ، سیٹر نے کم سے کم اسٹاک لیول کے ساتھ کرشنگ سیزن کا آغاز کیا ۔ سیٹر ل تق کو آسان بنا نے کے لیے ، حکومت نے گئے کے لیے کم از کم امدادی قیمت (MSP) کا اعلان نہ کرنے کا انتخاب کیا ، جس سے قیمتوں کا تعین بنیادی اقتصادی اصولوں سے کیا جا سکتا ہے ۔ مزید برآس ، اس شعبے نے اپنے لیے خق کیے برآ مدی مواقع کو زیادہ سے زیادہ بڑھایا ، جس سے چینی کی ملکی طلب کو مؤثر طریقے سے پورا کرنے کے بعد قو می خزانے میں خاطر خواہ حصہ ڈالا گیا۔ اس سال موتی حالات میں تبدیلی نے گئے کی پیداوار کو بری طرح متاثر کیا ہے۔ تا ہم ، توقع ہے کہ اس کی کو کاشت شدہ علاقوں کی توسیع سے پورا کیا جائے گا ، جس سے گھریلو استعال کی ضروریات کو پورا کرنے کے لیے چینی کی کافی پیداوار کو بینی بنایا جائے گا ۔ قیاس آ رائی بینی سرگرمیاں اور برآ مدی ما نگ میں اتار چڑھاؤسمیت مارکیٹ کی انجر تی ہوئی حرکیات نے چینی کی قیمتوں میں بربئی سرگرمیاں اور برآ مدی ما نگ میں اتار چڑھاؤسمیت مارکیٹ کی انجر تی ہوئی حرکیات نے چینی کی قیمتوں میں کی سے اسٹیک ہولڈرز کے لیے سازگارمنا فع پیرا کرنے میں سیٹری میں خام مال اور مالیاتی اخراجات میں کی سے اسٹیک ہولڈرز کے لیے سازگارمنا فع پیرا کرنے میں سیٹری میں خام مال اور مالیاتی اخراجات میں کی سے اسٹیک ہولڈرز کے لیے سازگارمنا فع پیرا کرنے میں سیٹری میں خام مال اور مالیاتی اخراجات میں کی سے اسٹیک ہولڈرز کے لیے سازگارمنا فع پیرا کرنے میں سیٹری میں کی ہوگی ہوئی ہوئی ہوئی کے لیے سازگارمنا فع پیرا کرنے میں سیٹری میں کی جب

آبریشنل کارکردگی

پروسینگ کی سہولت نے 21 نومبر 2024 کوکام شروع کیا، اور سہ ماہی کے دوران کل 41 دنوں تک کام کیا۔ مجموعی طور پر کرشنگ میں گزشتہ سال کی اس مدت کے مقابلے میں 25.91 فیصد کی کمی ریکارڈ کی گئی، جس کی بنیادی وجبکرشنگ سیزن کے آغاز میں گئے کی کمی تھی۔ ان رکا وٹوں کے باوجود، کمپنی نے 14,131 میٹرک ٹن (MT) سفیدریفائنڈ چینی پیدا کی، جو پچھلے سال کے مقابلے میں 24.98 فیصد کمی کو ظاہر کرتی ہے۔

Condensed Interim Statement of Financial Position (Un-audited) As at December 31, 2024

	Un-audited	Audited
	Dec 31	Sep 30
Note	2024	2024
		(Rupees in thousands
Assets		
Non-current assets		
Property, plant and equipment 5	10,266,993	10,272,237
Intangible assets	32	35
Long term deposits	5,257	5,257
	10,272,282	10,277,529
Current assets		
Stores, spare parts and loose tools	183,297	194,303
Stock-in-trade	2,029,281	2,902,290
Loans and advances	594,603	315,759
Trade debts- unsecured considered good	402,783	53,028
Trade deposits and short term prepayments	140,654	155,885
Other receivables	22,221	22,221
Tax refunds due from the government	198,712	186,811
Short term investments	114,859	14,862
Cash and bank balances	248,878	221,488
	3,935,288	4,066,648
Total Assets	14,207,570	14,344,177

The annexed notes 1 to 15 form an integral part of these condensed interim financial statements.

Lahore: January 29, 2025

Chief Executive

The

Director

Our.

Condensed Interim Statement of Financial Position (Un-audited) As at December 31, 2024

	Note	Un-audited Dec 31 2024	Audited Sep 30 2024 (Rupees in thousands)
Share capital and reserves			
Authorized share capital		700,000	700,000
Share capital		341,285	341,285
Capital reseves: Share premium		372,403	372,403
Revenue reserves: Accumulated profits Loan from sponsors		1,155,865 1,383,836	1,081,199 1,383,836
Revaluation surplus on property, plant and equipment	6	6,135,753	6,163,196
Total Equity		9,389,142	9,341,919
Non-current liabilities			
Liability against assets subject to finance lease	е	611	790
Deferred taxation		886,765	900,645
Current liabilities		887,376	901,435
Trade and other payables		911,780	1,177,345
Unclaimed dividend		1,797	1,797
Current portion of: - Liability against assets subject to finance lea	SP	642	603
Accrued mark-up	00	36,339	117,886
Short term borrowings - secured	7	2,846,991	2,702,236
Provision for taxation		133,503	100,956
		3,931,052	4,100,823
Contingencies and commitments	8	-	
		14,207,570	14,344,177

The annexed notes 1 to 15 form an integral part of these condensed interim financial statements.

Lahore: January 29, 2025

Chief Executive

Director

Condensed Interim Statement of Comprehensive Income (Un-audited) For the Quarter Ended December 31, 2024

	Note	Un-audited Dec 31 2024	Un-audited Dec 31 2023
			(Rupees in thousands)
Sales - net	9	2,767,201	2,456,044
Cost of sales	10	(2,580,644)	(2,248,482)
Gross profit		186,557	207,562
Operating expenses:			
Administrative Expenses		55,515	55,097
Distribution Cost		3,546	3,660
		59,061	58,757
Operating profits		127,496	148,805
Finance cost		(56,764)	(53,200)
Other income		(4,841)	(2,911)
Profit before taxation and levy		65,891	92,694
Levy		(32,548)	(31,775)
Profit before taxation		33,343	60,919
Taxation	11	13,880	(4,488)
Profit after taxation		47,223	56,431
Earnings per share (rupees)			
Basic & diluted		1.38	1.65

The annexed notes 1 to 15 form an integral part of these condensed interim financial statements.

Lahore: January 29, 2025

Chief Executive

Director

Condensed Interim Statement of Other Comprehensive Income (Un-audited) For the Quarter Ended December 31, 2024

	Un-audited Dec 31 2024	Un-audited Dec 31 2023 (Rupees in thousands)
Profit after taxation	47,223	56,431
Other comprehensive income for the period		
Items that will not be reclassified subsequently to profit and loss account:		
Gain on revaluation of land, building, plant & machinery - net of tax	-	-
Total comprehensive income for the period	47,223	56,431

The annexed notes 1 to 15 form an integral part of these condensed interim financial statements.

Lahore: January 29, 2025

Chief Executive

Director

Condensed Interim Statement of Cash Flows (Un-audited) For the Quarter Ended December 31, 2024

	Un-audited Dec 31 2024		Un-audited Dec 31 2023
		(Ru	pees in thousands)
Cash flow from operating activities			
Profit before taxation	65,891		92,694
Adjustments for:			
Depreciation	80,391		77,607
Amortization	3		4
Provision for WPPF	925		4,815
Finance cost	56,764		53,200
	138,083		135,626
Profit before working capital changes	203,974		228,320
Working capital changes			
Stores, spare parts and loose tools	11,006		(87,599)
Stock in trade	873,009		(282,742)
Loans and advances	(278,843)		(27,103)
Trade debts- unsecured considered good	(349,755)		(57,363)
Trade deposits and short term prepayments	15,231		69,379
Trade and other payables	(266,490)		61,651
	4,158		(323,777)
Cash used in operations	208,132		(95,457)
Finance cost paid	(138,249)		(121,535)
Taxes paid	(11,901)		(45,913)
Net cash used in operating activities	57,982		(262,905)

The annexed notes 1 to 15 form an integral part of these condensed interim financial statements.

Lahore: January 29, 2025

Chief Executive

Director

Condensed Interim Statement of Cash Flows (Un-audited) For the Quarter Ended December 31, 2024

	Un-audited Dec 31	Un-audited Dec 31
	2024	2023
		(Rupees in thousands
Cash flow from investing activities	(===)	(4.47.704)
Addition to fixed assets	(75,147)	
Net cash generated (used in) investing activities	(75,147)	(147,721)
Cash flow from financing activities		
Lease rentals paid	(203)	(346)
Net cash generated from financing activities	(203)	(346)
Net increase in cash and cash equivalents	(17,368)	(410,971)
Cash and cash equivalents at beginning of the period	(2,465,886)	(1,181,054)
Cash and cash equivalents at the end of the period	(2,483,254)	(1,592,025)
Cash and cash equivalents comprise of following		
statement of financial position amounts:		
- Short term investments	114.859	14,868
- Cash and bank balances	248,878	
- Short term borrowings	(2,846,991)	(2,158,071)
	(2,483,254)	(1,592,025)

The annexed notes 1 to 15 forman integral part of these condensed interim financial statements.

Lahore: January 29, 2025

Chief Executive

Director

Condensed Interim Statement of Changes in Equity (Un-audited) For the Quarter Ended December 31, 2024

	Share Capital	Share Premium	Accumulated profits	Revaluation Surplus	Loan from Sponsors	Total
			(Rupees in t	housands)		
Balance as on October 01, 2023 Transactions made during the year	341,285	372,403 -	1,000,143	6,276,500	874,597 -	8,864,928
Profit after taxation	_]	56,431	_	_	56,431
Other comprehensive income for the period	-		-	-	-	-
Total comprehensive						
income for the period	-	-	56,431	-	-	56,431
Incremental depreciation for the period	-	-	29,469	(29,469)	-	-
Balance as on						
December 31, 2023	341,285	372,403	1,086,043	6,247,031	874,597	8,921,359
Balance as on						
October 01, 2024	341,285	372,403	1,081,199	6,163,196	1,383,836	9,341,919
Transactions made during the year						
duffing the year	-	-	-	=	=	-
Profit after taxation	-	-	47,223	-	-	47,223
Other comprehensive income for the period	-	-	-	-	-	-
Total comprehensive income for the period	-	-	47,223	-		47,223
Transfer of incremental depreciation (net of tax)	-	-	27,443	(27,443)	-	-
Balance as on		070.403	4.455.065	0.405.753	1 000 000	0.000.4:5
December 31, 2024	341,285	372,403	1,155,865	6,135,753	1,383,836	9,389,142

The annexed notes 1 to 15 form an integral part of these condensed interim financial statements.

Lahore: January 29, 2025

Chief Executive

Director

Notes to the Condensed Interim Financial Statements (Un-audited) For the Quarter Ended December 31, 2024

1 Reporting entity

Jauharabad Sugar Mills Limited "the Company" (formerly known as Kohinoor Sugar Mills Limited) was incorporated in Pakistan in 1968 under the repealed Companies Act 1913 (now Companies Act, 2017). The shares of the Company are listed on the Pakistan Stock Exchange. The registered office of the Company is situated at 125-B, Quaid-e-Azam Industrial Estate, Gate No. 4, Kot Lakhpat, Lahore, and the mill is located at Jauharabad, District Khushab, Pakistan. The production plant is located at Industrial Area Jauharabad City District Khushab in the province of Punjab. The principal activity of the Company is manufacturing and sale of sugar and its byproducts

2 Basis of preparation

2.1 Statement of compliance

These condensed interim financial statements have been prepared in accordance with the accounting and reporting standards as applicable in Pakistan for interim financial reporting. The accounting and reporting standards as applicable in Pakistan for interim financial reporting comprise of International Accounting Standard (IAS) 34 "Interim Financial Reporting" issued by the International Accounting Standards Board (IASB) as notified under the Companies Act, 2017 and provisions of and directives issued under the Companies Act, 2017. Where the provisions of and directives issued under the Companies Act, 2017 differ with the requirements of IAS 34, the provisions of and directives issued under the Companies Act, 2017 have been followed.

The disclosures made in these condensed interimfinancial statements of the Company has, however, been limited based on the requirements of the International Accounting Standard 34 - Interim Financial Reporting thus these do not include the statements reported for full annual financial statements and should therefore be read in conjunction with the financial statements for the year ended September 30, 2024. These condensed interim financial statements are un-audited and are being submitted to the shareholders as required by section 237 of the Companies Act, 2017 and Listing Regulations of Stock Exchange of

The comparative statement of financial position presented in these condensed interim financial statements has been extracted from the audited financial statements of the Company for the year ended September 30, 2024, whereas the comparative condensed interim statement of comprehensive income, condensed interim cash flow statement and condensed interim statement of changes in equity are extracted from the unaudited condensed interim financial statements for the quarter ended December 31, 2023.

2.2 Basis of measurement

These condensed interim financial statements has been prepared under the historical cost convention except for the Company's freehold land, building and plant & machinery which are stated at revalued amount.

2.3 Functional and presentation currency

These condensed interim financial statements are presented in Pak Rupees which is the functional and presentation currency of the Company.

Notes to the Condensed Interim Financial Statements (Un-audited) For the Quarter Ended December 31, 2024

2.4 Critical accounting estimates and judgments

Judgments and estimates made by management in the preparation of these condensed interim financial statements are the same as those applied to the preceding annual published financial statements of the Company for the year ended September 30, 2024.

3 Accounting policies and computation methods

- 3.1 The accounting policies adopted for the preparation of these condensed interim financial statements are the same as those applied in the preparation of preceding annual published financial statements of the Company for the year ended September 30, 2024.
- 3.2 There were certain other new standards and amendments to the approved accounting standards which became effective during the period but are considered not to be relevant or have any significant effect on the Company's operations and are, therefore, not disclosed.

4 Seasonality of operations

The Company is inter-alia, engaged in manufacturing of sugar for which the season begins in November / December and ends in March / April. Therefore, majority of the expenses are incurred and production activities are undertaken in first half of the Company's financial year thus increasing volume of inventories and current liabilities at the end of the six months.

	N	ote	Un-audited 31-Dec 2024	Audited 30-Sep 2024
				(Rupees in thousands)
5	Property, plant and equipment	5.1	10,265,200	10,270,444
	Capital work-in-progress		1,793	1,793
			10,266,993	10,272,237
	5.1 Property, plant and equipment			
	Balance at beginning of the period / year		10,270,444	9,813,103
	Add: Additions during the period / year		75,147	768,575
	Less: Book value of operating assets disposed	d - off		
	during the period / year		-	(2,796)
			10,345,591	10,578,882
	Depreciation charged during the period / yea	r	(80,391)	(308,438)
			10,265,200	10,270,444

Notes to the Condensed Interim Financial Statements (Un-audited) For the Quarter Ended December 31, 2024

			Un-audited	Audited
			31-Dec	30-Sep
			2024	2024 (Rupees in thousands)
				(Rupees in triousarius)
6 Revaluation surplus on prope	rty, plant and equ	uipment		
Land			4,112,812	4,112,812
Building			249,113	249,113
Plant and machinery			3,362,806	3,362,806
			7,724,731	7,724,731
Less: Accumulated incremen	tal depreciation		(762,707)	(724,055)
			6,962,024	7,000,676
Less: Deferred tax liability			837,481	883,760
Opening balance			(11,209)	(46,279)
Incremental deprecation for t	Incremental deprecation for the period			837,481
			6,135,751	6,163,195
	0		Un-audited	Audited
	Sanction limit 'Rupees in		31-Dec	30-Sep
	thousand'	Note	2024	2024
				(Rupees in thousands)
7 Short term borrowings - secur	ed			
Mark-up based borrowings				
from Conventional Banks	5,650,000	7.1	1,493,362	812,806
Islamic mode of financing	3,025,000	7.2	1,353,629	463,636
	8,675,000		2,846,991	1,276,442

7.1 These facilities have been obtained from various conventional banks to meet working capital requirements and are secured by charge over current and future assets (fixed and current) of the Company, pledge of sugar stock, lien over import documents and personal guarantees of sponsors and corporate guarantee of Cane Processing (Private) Limited (Holding Company).

These facilities carry mark-up at the rates ranging from 3 month KIBOR \pm 2.00% to 3 months KIBOR \pm 2.50% per annum payable quarterly.

The aggregate available short term funded facilities amounts to Rs. 5.65 billion (2024: Rs. 5.30 billion).

7.2 These facilities have been obtained from various Islamic banks to meet working capital requirements and are secured by charge over current and future assets (fixed and current) of the Company, pledge of sugar stock, pledge of share of company, lien over import documents, and personal guarantees of sponsors and corporate guarantee of Cane Processing (Private) Limited (Holding Company).

Notes to the Condensed Interim Financial Statements (Un-audited) For the Quarter Ended December 31, 2024

These facilities carry mark-up at the rates ranging from matching KIBOR + 1.75% per annum to matching KIBOR + 2.50% per annum.

The aggregate available short term funded facilities amount to Rs. 3.025 billion (2024: Rs. 2.725 billion).

7.3 The Loan from sponsors of the company are subordinated under subordination agreement.

8 Contingencies and commitments

8.1 Contingencies

There is no material change in contingencies from the preceding period audited financial statements of the Company for the year ended 30 September 2024.

There are no known commitments as on December 31, 2024 (September 30, 2024: Nil).

_		Un-audited Quarter Ended 31-Dec-24	Un-audited Quarter Ended 31-Dec-23 (Rupees in thousands)
9	Sales - net		
	Local	2,301,780	2,883,810
	Export	825,872	-
	Less:	3,127,652	2,883,810
	Sales tax	(358,633)	(425,708)
	Commission	(1,818)	(2,058)
		2,767,201	2,456,044
10	Cost of sales		
	Raw material cane purchased and consumed	1,461,667	2,291,734
	Salaries, wages and other benefits	51,964	47,612
	Chemicals, fuel, lubes and packing material	41,478	51,383
	Manufacturing expenses	73,741	64,436
	Depreciation	78,783	76,055
	Amortization	3	4
		1,707,636	2,531,224
	Work-in-process - Opening	5,035	5,414
	Work-in-process - Closing	(119,372)	(160,201)
		(114,337)	(154,787)
	Cost of goods manufactured	1,593,299	2,376,437
	Opening stock of finished goods	2,897,254	1,519,281
		4,490,553	3,895,718
	Closing stock of finished goods	(1,909,909)	(1,647,236)
	Cost of sales	2,580,644	2,248,482

Notes to the Condensed Interim Financial Statements (Un-audited) For the Quarter Ended December 31, 2024

11 Taxation

Provision for taxation for the period has been calculated as per the requirements of Section 4 of Income Tax Ordinance, 2001.

12 Transactions with related parties

The related parties comprise directors of the Company, key employees, provident fund trust, associated undertakings and subsidiary company. Details of transactions with related parties, other than those which have been specially disclosed elsewhere in these financial statements are as follows:

		Un-audited 31-Dec 2024	Audited 30-Sep 2024 (Rupees in thousands)
Relationship	Nature of transaction		(1100001111100001100)
Post employment benefit plan	Provident fund contribution paid	(1,810)	(5,948)
Cane Processing (Pvt.) Limited	Received/(paid) during the period/year	-	-
Loan from sponsors	Received/(paid) during the period/year	_	_

13 Financial Risk Management

The Company activities expose it to a variety of financial risk: market risk (including currency risk, fair value interest risk, cash flow interest risk and price risk), credit risk and liquidity risk.

The interim financial information does not include all financial risk management information and disclosures required in the annual financial statements, and should be read in conjunction with the Company's annual financial statements as at 30 September 2024.

14 Date of authorization

These condensed interim financial information were authorized for issue on January 29, 2025 by the Board of Directors of the Company.

15 General

- 15.1 Figures of previous year have been re-arranged and reclassified wherever necessary for the purposes of comparison.
- 15.2 Figures have been rounded off to the nearest thousand rupees.

Lahore: January 29, 2025

Jama Punji Information



The website link of Jama Punji is available at the website of Jauharabad Sugar Mills Limited for the convenience and facilitation of shareholders and investors.

